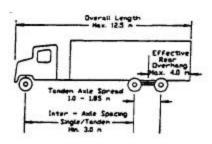
SCHEDULE D

TAC (B.C.) STRAIGHT TRUCK CONFIGURATION

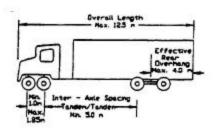
T.A.C. (B.C.)
STRAIGHT TRUCK CONFIGURATION

DIMENSIONS

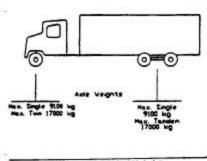
Single Steer



Twin Steer



WEIGHTS



Gross Vehicle Weight

Max. 2 axle 18 200 kg Max. 3 axle 26 100 kg Max. 4 axle 34 000 kg

Note: Maximum 3 000 kg/tire applicable to all axles except the steering axle(s), and 110 kg/cm of tire width applicable to all tires. Effective January 1, 2005, 100 kg/cm of tire width applicable to all tires.